## RAILROAD COMMISSION OF TEXAS

WAYNE CHRISTIAN, CHAIRMAN CHRISTI CRADDICK, COMMISSIONER RYAN SITTON, COMMISSIONER

INTERNAL
OIL AND GAS DIVISION
CLAY WOODUL
ASSISTANT DIRECTOR, FIELD OPERATIONS

## MEMORANDUM

TO: Chairman Wayne Christian

Commissioner Christi Craddick

Commissioner Ryan Sitton

THROUGH: Wei Wang, Executive Director

Danny Sorrells, Assistant Executive Director

Director, Oil and Gas Division

FROM: Clay Woodul, Assistant Director

Field Operations

DATE: July 15, 2020

SUBJECT: Oil Field Cleanup Program Quarterly Status Report, Fiscal Year 2020, 3rd Quarter

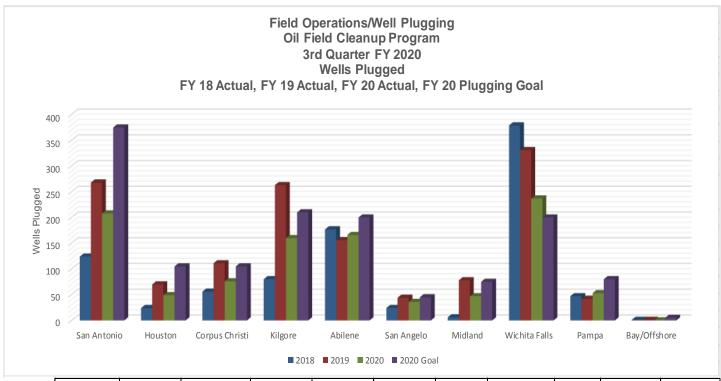
Well Plugging: The 3rd quarter performance for State-Managed Plugging includes 445 wells plugged with a total expenditure of \$9,661,213.25 using Oil and Gas Regulation and Cleanup (OGRC) and Economic Stabilization funds. This includes wells that have been physically plugged, invoiced by the plugging contractor, and approved for payment by Field Operations. Additionally, during the 3rd quarter, 223 wells were approved for plugging with State funds. A total of 1134 wells were physically plugged through the end of the 3rd quarter, of which, 1032 have been invoiced and paid. The actual wells plugged and expenditure by district for fiscal years 2018, 2019 and 2020 and the well plugging goals and budgets by district for fiscal year 2020 are shown on the attached graphs. The fiscal year 2020 budget is \$42,281,610.

**Site Remediation:** The 3rd quarter performance for Site Remediation includes 53 cleanup activities completed with a total expenditure of \$519,750.99 using OGRC funds. There were no activities completed with the use of Grant Funds. During the 3rd quarter 56 cleanup activities were authorized for cleanup with State funds. Site Remediation has completed and formally closed a total of 186 cleanup activities using OGRC funds and two activities with Grant Funds for a total of 188 completed activities during fiscal year 2020. The actual remediation activities and expenditure by district for fiscal years 2018, 2019, and 2020 and the goals for the Site Remediation activities by district for fiscal year 2020 are shown on the attached graphs. The fiscal year 2020 budget is \$17,150,000.00.

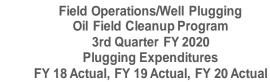
## **KCW**

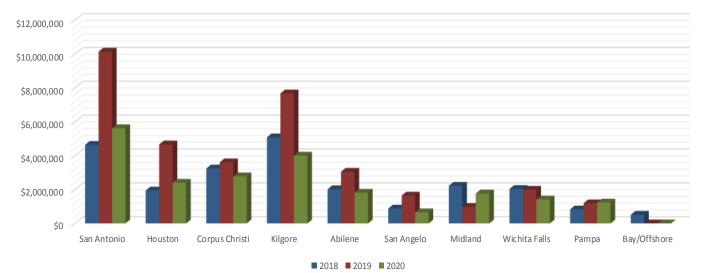
Attachments:

cc Wei Wang, Executive Director
Danny Sorrells, Director, Oil & Gas Division
Peter G. Pope, P.G., Manager, Site Remediation

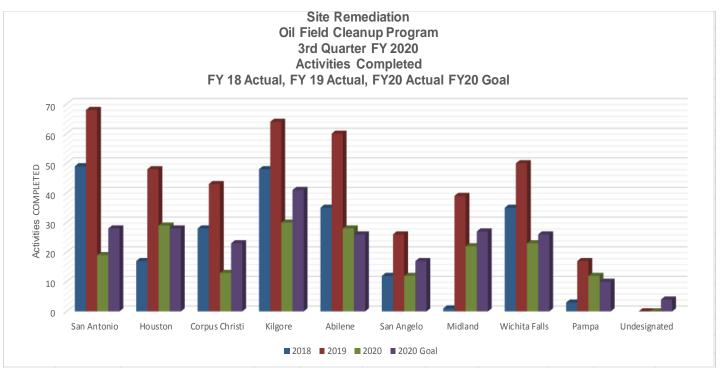


	San Antonio	Houston	Corpus Christi	Kilgore	Abilene	San Angelo	Midland	Wichita Falls	Pampa	Bay/Offshore	Total
2018	124	24	56	80	177	24	6	379	47	1	918
2019	268	70	111	263	156	44	78	331	42	1	1,364
2020	208	49	76	160	166	36	47	237	53	0	1,032
2020 Goal	375	105	105	210	200	45	75	200	80	5	1,400

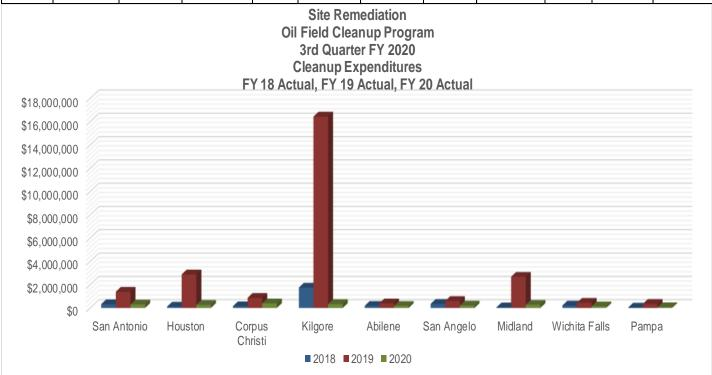




	San Antonio	Houston	Corpus Christi	Kilgore	Abilene	San Angelo	Midland	Wichita Falls	Pampa	Bay/Offshore	Total
2018	\$4,638,511	\$1,942,826	\$3,242,116	\$5,084,697	\$2,017,215	\$876,051	\$2,220,120	\$2,034,806	\$823,816	\$512,944	\$23,393,101
2019	\$10,144,871	\$4,663,341	\$3,609,920	\$7,677,324	\$3,049,846	\$1,643,641	\$978,472	\$1,988,958	\$1,186,538	\$0	\$34,942,911
2020	\$5,623,239	\$2,404,053	\$2,781,203	\$4,004,359	\$1,812,060	\$655,554	\$1,770,026	\$1,414,591	\$1,229,475	\$0	\$21,694,560



	San Antonio	Houston	Corpus Christi	Kilgore	Abilene	San Angelo	Midland	Wichita Falls	Pampa	Undesignated	Total
2018	49	17	28	48	35	12	1	35	3		228
2019	68	48	43	64	60	26	39	50	17	0	415
2020	19	29	13	30	28	12	22	23	12	0	188
2020 Goal	28	28	23	41	26	17	27	26	10	4	230



_		San Antonio	Houston	Corpus Christi	Kilgore	Abilene	San Angelo	Midland	Wichita Falls	Pampa	Undesignated	Total
	2018	\$321,045	\$109,308	\$146,630	\$1,747,707	\$177,386	\$347,172	\$46,798	\$204,855	\$36,189		\$3,137,090
	2019	\$1,393,443	\$2,881,457	\$869,979	\$16,436,316	\$394,704	\$601,286	\$2,677,616	\$448,824	\$349,689	\$0	\$26,053,314
	2020	\$299,903	\$264,283	\$388,052	\$338,772	\$177,930	\$206,876	\$272,766	\$137,068	\$64,529	\$0	\$2,150,178